




PRODUCT GUIDE FEBRUARY 2022

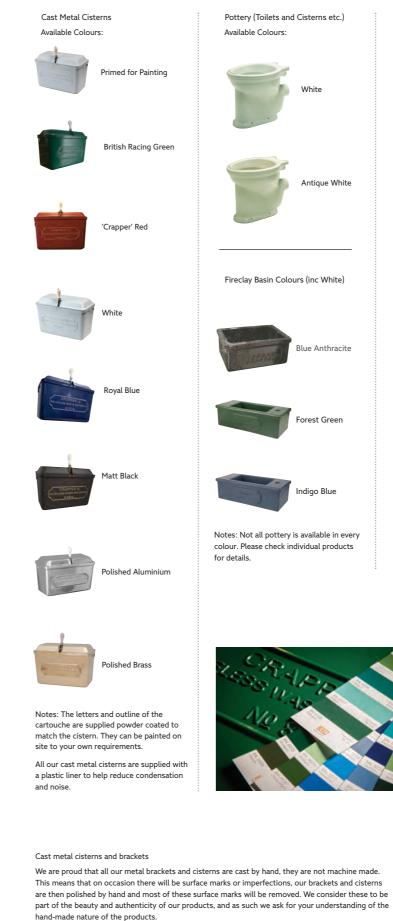


# Contents

Colour Guide	3
Example Toilet Sets	4 - 5
Cisterns	
WC Cistern / Pans	8
Pan & Cistern Ancillary Products	9
Seats & Seat Brackets	10
Cloakroom Basins	11 - 12
Basins	13 - 14
Wastes, Traps & Ancillaries	15
Washstands & Marble Tops	16
Bowls & Wastes	17
Marlborough Brassware	18
Ovington Showers	19 - 20
1920 Crosshead Brassware	22 - 23
Fontley Brassware	24 - 25
1920 Lever Brassware	26
Spitfire Brassware	27
1920 Showers	28 - 29
Wall Frames & Concealed Cisterns	30
Urinal	31
Baths	32 - 33
Marlborough Accessories	34
Classical Accessories	35 - 38
Elegant Accessories	39 - 40
Tiles & Wallpaper	41
Heated Towel Rails	42 - 43
Bath, Body & Home Fragrances	44 - 45
Warranties	46
Photography Credits	47



# Colour Guide







NEW for 2022, we have introduced a service to offer our 814 cast metal cisterns in any RAL colour, as a special order service, adding to your bespoke option choices.

#### Note:

Indigo Blue - the closest RAL is 5003 matt. Forest Green - the closest RAL is 6028 matt.



In association with Just One Tree, we commit to plant a tree for every wooden seat we sell.

#### Close-coupled set



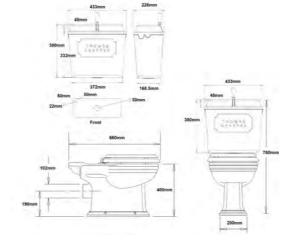
#### High-level set



Viceroy<sup>®</sup> close-coupled WC set with a cast metal cistern,

Viceroy close-coupled WC set:

Our set comprises of: Viceroy WC pan Viceroy cistern (inc. fittings) Essentia Duraplast soft close seat



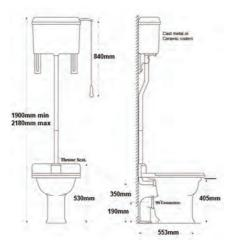
#### The original high-level set from Thomas Crapper

High-level WC set:

Our set comprises of: Venerable WC pan Classic soft close seat High-level flushpipe set Medium brackets

Medium pattresses China cistern pull

High-level ceramic cistern (inc. fittings)



#### Low-level set



Comtesse low-level set



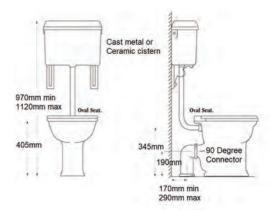
\* Please note: These images are from roomset photography elsewhere in our brochure and do not represent the lowest cost options.

This low-level set is shown with our iconic 'Beer Pull' flush handle as shown.

#### Low-level WC set:

Our set comprises of: Venerable WC pan Classic soft close seat Low-level flushpipe Medium brackets Pattresses

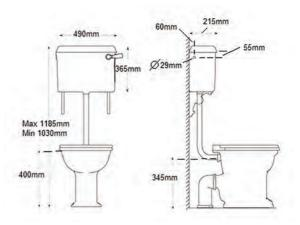
Low-level ceramic cistern (inc. fittings)



A touch of classical elegance is shown in our Comtesse low-level set as shown. Cistern available branded or unbranded.

Comtesse low-level set:

Our low-level set comprises of: Comtesse cistern - white (inc. fittings) Low-level flushpipe Comtesse WC pan - white Classic soft close seat Medium brackets



#### Cisterns

#### High-level ceramic cistern





TCMB201HLAWPB - Antique white/ polished brass

TCMB201HLAWCP - Antique white/ chrome plated TCMB201HLAWNP - Antique white/

nickel plated TCMB201HLAWBB - Antique white/ brushed brass

Notes: Includes lever arm in Polished Brass (PB), Chrome Plate (CP), Nickel Plate (NP) or Brushed Brass (BB)

#### Low-level ceramic cistern



High-level cast cistern - unfinished

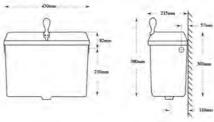
#### Product Code: TCMB201LLWHPB - White/polished brass TCMB201LLWHCP - White/chrome plated TCMB201LLWHNP - White/nickel plated TCMB201LLWHBB - White/brushed brass TCMB201LLAWPB - Antique white/ polished brass TCMB201LLAWCP - Antique white/ chrome plated TCMB201LLAWNP - Antique white/ nickel plated TCMB201LLAWBB - Antique white/ brushed brass

Notes: Ceramic lever is supplied in White with Polished Brass, Chrome, Nickel Plated or Brushed Brass fittings.

#### Low-level polished cistern



Product Code: TC814LLPAPB | TC814LLPACP TC814LLPANP | TC814LLPABB Colours available: Polished Aluminium Notes: Cartouche not polished.



#### Low-level polished cistern





Low-level cast cistern - unfinished

200-

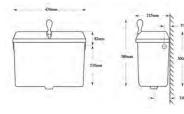


Product Code: TC814LLUFPB | TC814LLUFCP TC814LLUFNP | TC814LLUFBB Colours available: Primed for painting Notes: Supplied primed ready for painting on site.

# 210m

#### Low-level cast cistern - pre-finished





Product Code: TC814LLBGPB | TC814LLBGCP TC814LLBGNP | TC814LLBGBB TC814LLCRPB | TC814LLCRCP TC814LLCRNP | TC814LLCRBB TC814LLWHPB | TC814LLWHCP TC814LLWHNP | TC814LLWHBB TC814LLBLPB | TC814LLBLCP TC814LLBLNP | TC814LLBLBB TC814LLRBPB | TC814LLRBCP TC814LLRBNP | TC814LLRBBB

Colours available: Powder coated British Racing Green (BG), 'Crapper' Red (CR), White (WH), Matt Black (BL) & Royal Blue (RB)

Notes: The letters and outline of the cartouche are supplied powder coated to match the cistern. They can be painted on site to your own requirements. All our cast metal cisterns are supplied

with a plastic liner to help reduce condensation and noise.

#### High-level cast cistern - pre-finished

212mm



212mm

TC814HLBGPB | TC814HLBGCP TC814HLBGNP | TC814HLBGBB TC814HLCRPB | TC814HLCRCP TC814HLCRNP | TC814HLCRBB TC814HLWHPB | TC814HLWHCP TC814HLWHNP | TC814HLWHBB TC814HLBLPB | TC814HLBLCP TC814HLBLNP | TC814HLBLBB TC814HLRBPB | TC814HLRBCP TC814HLRBNP | TC814HLRBBB

Colours available: Powder coated British Racing Green (BG), 'Crapper' Red (CR), White (WH), Matt Black (BL) & Royal Blue (RB)

Notes: The letters and outline of the cartouche are supplied powder coated to match the cistern. They can be painted on site to your own requirements.

Product Code: TC814HLUFPB | TC814HLUFCP TC814HLUFNP | TC814HLUFBB

Colours available: Primed for painting Notes: Supplied primed ready for painting on site.

Product Code:

#### Cisterns

#### High-level polished cistern



#### Product Code: TC814HLPAPB | TC814HLPACP TC814HLPANP | TC814HLPABB Colours available:

Polished Aluminium Notes: Cartouche not polished.

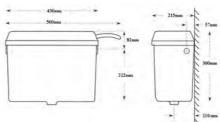
High-level polished cistern



#### Product Code: TC814HLPBPB | TC814HLPBCP TC814HLPBNP | TC814HLPBBB Colours available

Polished Brass

Notes: Cartouche not polished.





#### Personalised cisterns

Any of the cast metal cisterns can be personalised for an upgrade price.

Please note: Length of message and 'good taste' terms apply. Thomas Crapper & Co Ltd. reserve the right to refuse any order for a personalised cistern.

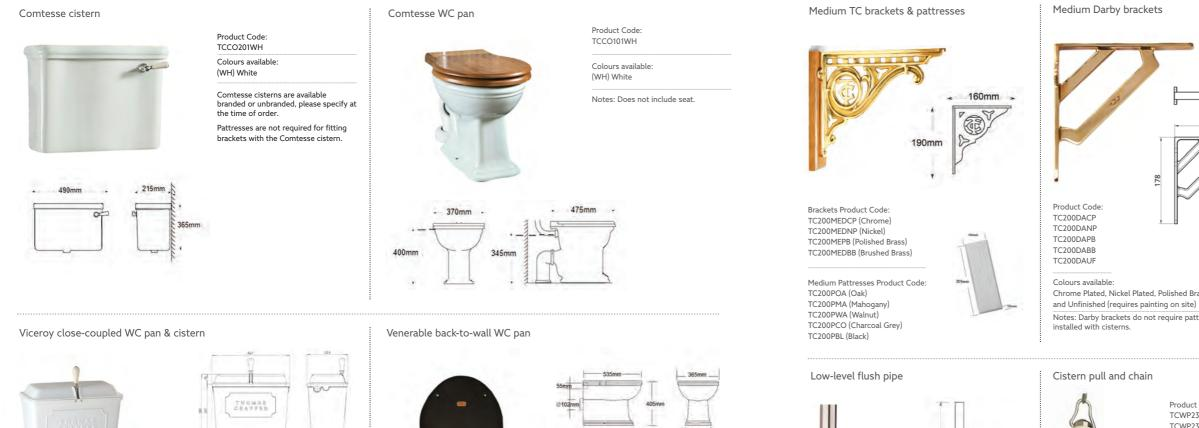
Special order lead time approx. 4 / 6 weeks

New: Choose any RAL colour for your Thomas Crapper 814 cast metal cistern. Simply state the RAL colour code at the time of ordering.

Special order lead time approx. 3 weeks.



#### WC Cistern / Pans



\_200 Product Code:

TCVI100WH (WC Pan) TCVI201WH (White cistern) TCVI201CR ('Crapper' Red cistern) TCVI201BG (British Racing Green cistern) TCVI201BL (Black cistern) TCVI201RB (Royal Blue cistern) TCVI201PA (Polished Aluminium)

Colours available:

'Beer pull' levers are available in Chrome, Nickel Plated, Polished Brass or Brushed Brass; please state your preference at time of order (cistern is bottom feed). Notes: Includes cistern fittings and 'beer pull' lever. Seat sold separately.

#### Venerable wall-hung WC pan



Product Code: TCVEWHU101WH Notes: A wall frame is available for this product; it is available with a Thomas Crapper branded flush-plate. Does not include seat.

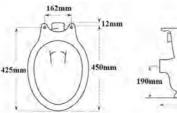


#### Venerable WC pan



370mm







Product Code: detailed pan.



462mm

TCWPLLFPBB (BB) Brushed Brass Marlborough one tap-hole bidet

(CP) Chrome

(NP) Nickel

Colours available

(PB) Polished Brass

Product Code:

TCWPLLFPPB

TCWPLLFPCP

TCWPLLFPNP

476m

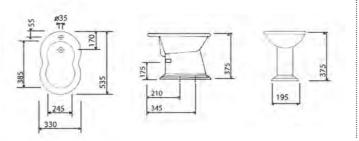
Ø 38mm

- 222mm

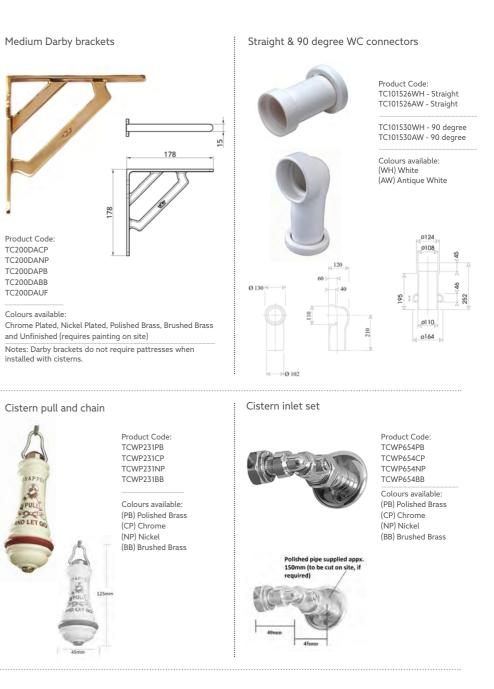


PULL

ATHORNE C



### Pan & Cistern Ancillary Products



#### High-level flush pipe including clips





Product Code: TCWPHLFPPB
TCWPHLFPCP
TCWPHLFPNP
TCWPHLFPBB
Colours available: (PB) Polished Brass
(CP) Chrome
(NP) Nickel
(BB) Brushed Brass

Notes: Can be altered on site to suit installation requirements.

#### Seats & Seat Brackets

#### Classic wood seat (soft close) - polished brass (PB) or silver (SI) hinges



#### TC100CLOAPB TC100CLMAPB TC100CLWHPB TC100CLCOPB TC100CLBLPB Colours available: (Colour / PB) Oak (OA), Mahogany (MA), Charcoal Grey (CO), White (WH), & Black (BL)

PB Product Code



#### Throne WC seat - polished brass (PB) or silver (SI) hinges



Back-to-wall WC seat (soft close) - polished brass (PB) or silver (SI) hinges Oval WC seat - polished brass (PB) or silver (SI) hinges



Product Code: SI Product Code: TC100BTWOAPB TC100BTWOASI TC100BTWMAPB TC100BTWMASI TC100BTWCOPB TC100BTWCOSI TC100BTWWHSI TC100BTWWHPB TC100BTWBLSI TC100BTWBLPB Colours available:

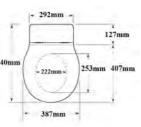
Oak (OA), Mahogany (MA), Charcoal

Grey (CO), White (WH), Black (BL)

Notes: This WC seat is supplied with concealed fittings and is suitable ONLY for a back-to-wall WC pan.









Product Code:

TC100OOAPB

TC100OMAPB

TC100OWAPB

TC100OCOPB

TC100OWHPB

TC100OBLPB

Colours available:

SI Product Code:

TC100OOASI

TC1000MASI

TC100OWASI

TC100OCOSI

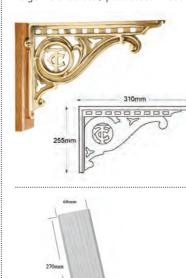
TC100OWHSI

TC100OBLSI

Oak (OA), Mahogany (MA), Walnut (WA),

Black (BL), Charcoal Grey (CO) &

Large TC brackets / pattresses - recommended for Throne seats



Product - Large pattresses (Pr)

Polished Brass (unlacquered), Brushed Brass (unlacquered),

Chrome Plated & Nickel Plated.

Product Code:

TC400LGECP

TC400LGENP

TC400I GEPB

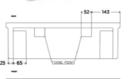
TC400LGEBB

Product Code: TC1400POA (Oak) TC1400PMA (Mahogany) TC1400PWA (Walnut) TC1400PCO (Charcoal Grey) TC1400PWH (White)

#### Bentham cloakroom basin



Product Code: TCBE401RWH TCBE401LWH TCBE400WH - No tap hole TCBE401RIB TCBE401LIB TCBE400IB - No tap hole TCBE401RFG TCBE401LFG TCBE400NFG - No tap hole



Colours available: White (WH), Indigo Blue (IB) & Forest Green (FG)



04670







Product Code: TC100ESWH Colours available: White (WH) Notes: Hinges are silver only and are only visible when the seat is raised.



## Cloakroom basins

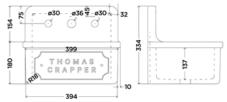
#### Horton cloakroom basin



Product Code: Three Tap Hole TCHO403WH TCHO403IB TCHO403FG

Product Code: Two Tap Hole TCHO402WH TCHO402IB TCHO402FG

Colours available: White (WH), Indigo Blue (IB) & Forest Green (FG)



#### Pottery



#### Harwood cloakroom basin



#### Product Code: TCHA400WH - White TCHA400BA - Blue Anthracite TCHA400IB - Indigo Blue TCHA400FG - Forest Green Colours available: White, Blue Anthracite, Indigo Blue & Forest Green.



Product Code:

TCCH400WH

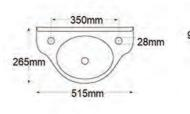
(WH) White

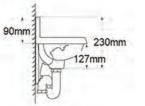
Colours available:

#### 2 tap-hole Marlborough cloakroom basin



Product Code: TCMB402CRWH TCMB402CRAW Colours available: (WH) White (AW) Antique White Notes: Does not include taps, waste, 'P' trap or brackets and pattresses. Must be used with brackets.



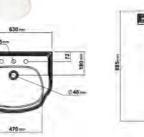


#### Marlborough round basin & pedestal



Product Code: TCMBRO401WH (White one tap-hole) TCMBRO402WH (White two tap-hole) TCMBRO403WH (White three tap-hole basin) TCMBRO301WH (White pedestal)

Colours available: (WH) White





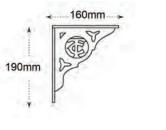
#### Comtesse basin & pedestal





Brackets Product Code: TC200MEDCP (Chrome) TC200MEDNP (Nickel) TC200MEDPB (Polished Brass) TC200MEDBB (Brushed Brass)

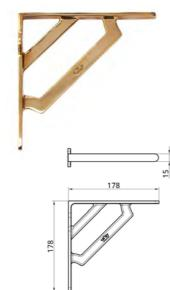
Medium Pattresses Product Code: TC200POA (Oak) TC200PMA (Mahogany) TC200PWA (Walnut) TC200PCO (Charcoal Grey) TC200PBL (Black) TC200PWH (White)





Medium Darby brackets

@\_\_\_\_\_Ø46



Product Code: TC200DACP TC200DANP TC200DAPB TC200DABB TC200DAUF

Colours available: Chrome Plated, Nickel Plated, Polished Brass, Brushed Brass (unlacquered), Unfinished (requires painting on site)

THOMAS CRAPPER

Colours available: White,

& Forest Green.

Blue Anthracite, Indigo Blue

Notes: The Sawley, Harwood, Downham & Chatburn basins are recommended for use with the Universal Basin Waste (Clic & Freeflow) TCWPUW. We recommend MEDIUM brackets and pattresses are used for the installation of the basins.

#### Medium TC brackets & pattresses

@<sup>-Ø46</sup>





#### Small TC brackets & pattresses



Colours available: White

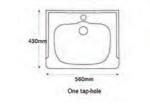
110mm

Notes: Tap centres for 3 tap-hole configuration . 175mm centres.

#### Basins

#### Marlborough basin - 560mm



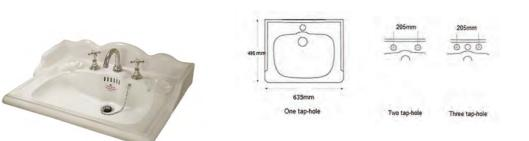


0 0 Three tao-hole Two tap-hole

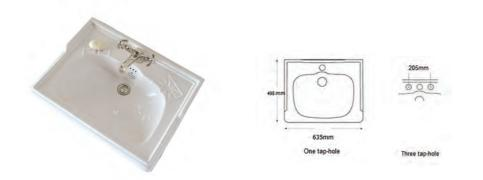
000

Product Codes: TCMB401SWH One tap-hole TCMB402SWH Two tap-hole TCMB403SWH Three tap-hole TCMB401SAW One tap-hole TCMB402SAW Two tap-hole TCMB403SAW Three tap-hole Colours available: (WH) White, (AW) Antique White Notes: Does not include taps or waste.

Marlborough basin - 635mm



Resolute basin - 635mm



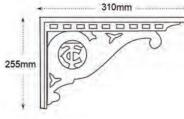
#### TC large bracket - optional for Marlborough & Resolute basins



# SE 255m

Pattress

Product - Large Pattresses (Pr) Product Code: TC1400POA (Oak) TC1400PMA (Mahogany) TC1400PWA (Walnut) TC1400PCO (Charcoal Grey) TC1400PBL (Black) TC1400PWH (White)





Product Codes: TCMB401LWH One tap-hole TCMB402LWH Two tap-hole TCMB403LWH Three tap-hole TCMB401LAW One tap-hole TCMB402LAW Two tap-hole TCMB403LAW Three tap-hole Colours available: (WH) White, (AW) Antique White Notes: Does not include taps or waste.

Product Codes: TCRE400WH No tap-hole TCRE401WH One tap-hole TCRE403WH Three tap-hole Colours available (WH) White Notes: Does not include tap or waste.

Product Code:

TC400LGECP

TC400LGENP

TC400LGEPB

TC400LGEBB

Colours available:

Polished Brass (Unlacquered), Brushed Brass (Unlacquered) Chrome Plated, Nickel Plated





41mm Thread 1 1/4" BSP



Product Code:

TCWP823PB

TCWP823CP

TCWP823NP

(CP) Chrome

stay and waste.

(NP) Nickel

Colours available:

(PB) Polished Brass

Notes: Slotted for basins with

For Marlborough basins only.

an overflow. Comprises plug, chain,

Colours available: (PB) Polished Brass

(CP) Chrome (NP) Nickel Notes: The pipework of the 'Polished

Brass' version of this "P" trap is polished copper with polished brass joints.

Recommended for Thomas Crapper basin waste set (TCWP823/V).

Basin 'S' trap

160mm

127m

Basin 'P' trap



Product Code TCWP722SPB TCWP722SCP TCWP722SNP

Colours available: (PB) Polished Brass (CP) Chrome (NP) Nickel

Notes: The pipework of this "S" trap is polished copper with polished brass joints.

Recommended for Thomas Crapper basin waste set (TCWP823/V).

Bottle trap, extension pipe and flange



Universal basin waste (Clic & Freeflow)



Product Code: TCWPUWPB TCWPUWCP TCWPUWNP TCWPUWBB Colours available: (PB) Polished Brass (CP) Chrome (NP) Nickel (BB) Brushed Brass

Notes: This waste is supplied with two internal fittings; one for freeflow operation, and an alternative for 'clic' operation. It can also be used for slotted or unslotted applications.

Extension waste pipe & flange for basin 'P' trap



Product Code: TCWP722EXTPPB TCWP722EXTPCP TCWP722EXTPNP Colours available: (PB) Polished Brass (CP) Chrome (NP) Nickel

Notes: The pipework of the 'Polished Brass' version of this "P" trap extension is polished copper with a polished brass flange. The "P" trap (TCWP722) is not included and should be ordered separately.

Waste pipe & flange for basin 'S' trap



Product Code: TCWP722EXTSPB TCWP722EXTSCP TCWP722EXTSNP

Colours available: (PB) Polished Brass (CP) Chrome (NP) Nickel

Notes: The pipework of the 'Polished Brass' version of this "S" trap extension is polished copper with a polished brass flange. The "S" trap (TCWS722PB) is not included and should be ordered separately.



Product Code: TCWPBOTEXCP TCWPBOTEXNP TCWPBOTEXPB TCWPBOTEXBB Colours available: (PB) Polished Brass (CP) Chrome (NP) Nickel (BB) Brushed Brass Notes: To fit any Thomas Crapper brassware.

#### Washstands & Marble Tops

#### Double washbasin stand



Product Code: TCWPWS1500CP - Chrome TCWPWS1500NP - Nickel TCWPWS1500PB - Polished Brass Colours available: (CP) Chrome (NP) Nickel (PB) Polished Brass Notes: Does not include marble or basins etc.



Basin wall inlet set (Pr)

Product Code: TCWP633PB TCWP633CP TCWP633NP Colours available

15mm

152mm

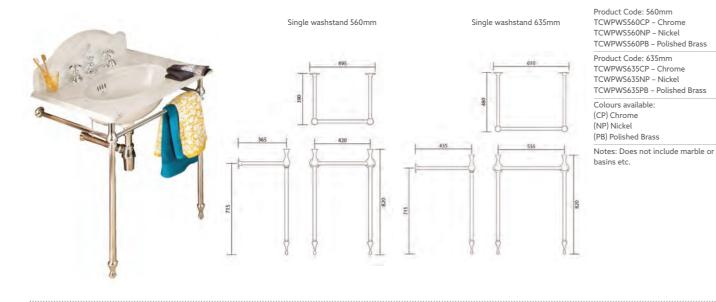
Colours available: (PB) Polished Brass (CP) Chrome (NP) Nickel

Notes: A pair of polished brass, chrome or nickel feed pipes for installation with basin taps, where the pipes are fed through the wall.

N.B. The pipe of the polished brass version is supplied as polished copper, with a polished brass valve & flange.



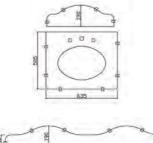
Single washbasin stand



Marble tops Statuarietto (White) & Grigio Carnico (Black)







000

000

Product Code: Statuarietto (White) TCMAR6350WH - Single No tap-hole (no upstand) TCMAR6351WH - Single 1 tap-hole (with upstand) TCMAR6353WH - Single 3 tap-hole (with upstand) TCMAR15000WH - Double No tap-hole (no upstand)

TCMAR15000WH - Double No tap-hole (no upstand) TCMAR15001WH - Double 2 x 1 tap-hole (with upstand) TCMAR15003WH - Double 2 x 3 tap-hole (with upstand)

Product Code: Grigio Carnico (Black) TCMAR6350BL - Single No tap-hole (no upstand) TCMAR6351BL - Single 1 tap-hole (with upstand) TCMAR6353BL - Single 3 tap-hole (with upstand) TCMAR15000BL - Double No tap-hole (no upstand

TCMAR15000BL - Double No tap-hole (no upstand TCMAR15001BL - Double 2 x 1 tap-hole (with upstand) TCMAR15003BL - Double 2 x 3 tap-hole (with upstand)

Colours available: Statuarietto (White) & Grigio Carnico (Black)

16 www.thomas-crapper.com

Basin waste set (for vanity bowls)



Product Code: TCWP823VPB TCWP823VCP TCWP823VNP

Colours available: (PB) Polished Brass (CP) Chrome (NP) Nickel Notes: Slotted for basins with an overflow.

This waste does not fit our firelay basins (Harwood, Downham etc)

#### Marlborough Brassware

#### Marlborough ½" cloakroom pillar taps



\$045

Product Code: TCTAMB402CRPB TCTAMB402CRCP TCTAMB402CRNP Colours available: (PB) Polished Brass (CP) Chrome (NP) Nickel



Marlborough 1/2" standard pillar taps

Product Code: TCTAMB412PB TCTAMB412CP TCTAMB412CP Colours available: (PB) Polished Brass (CP) Chrome (NP) Nickel

Product Code:

TCTAMB401PB

TCBWMB401CP

TCBWMB401NP

Colours available:

(CP) Chrome

(NP) Nickel

(PB) Polished Brass

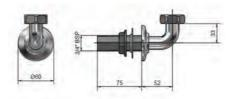
Notes: Includes pop up waste. Recommended for installation with Crapper bottle trap. Marlborough wall unions



Product Code: TCTAMB702WUPB TCTAMB702WUCP TCTAMB702WUNP

Colours available: (PB) Polished Brass (CP) Chrome (NP) Nickel Notes: To be installed with the Thomas Crapper Marlborough

bath filler or bath shower mixer.



Ovington exposed thermostatic single function inc. 200mm (8") rose and arm



Marlborough 3 tap-hole basin mixer

I/J" BSP

Product Code: TCTAMB403PB TCTAMB403CP TCTAMB403NP Colours available: (PB) Polished Brass (CP) Chrome (NP) Nickel



Marlborough bath/shower mixer



Product Code: TCTAMB702BSMPB TCTAMB702BSMCP TCTAMB702BSMNP Colours available: (PB) Polished Brass (CP) Chrome (NP) Nickel Notes: Includes deck unions - wall unions are an

Transfer to 2

optional extra.

Marlborough monobloc basin mixer





#### Marlborough monobloc bidet mixer

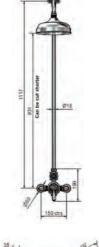


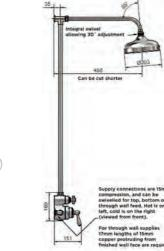
Piez v

11/47 BSP

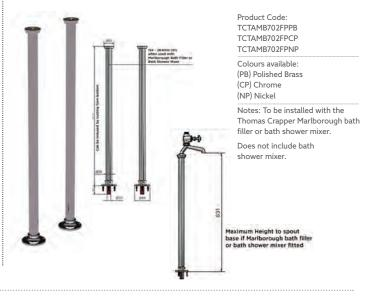
Product Code: TCTAMB501PB TCTAMB501CP TCTAMB501NP Colours available: (PB) Polished Brass (CP) Chrome (NP) Nickel

Notes: Includes pop up waste.

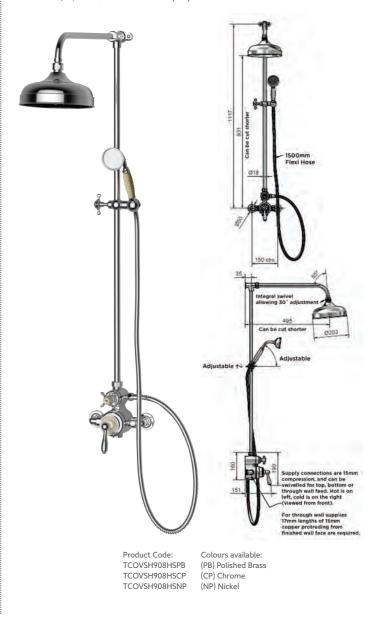




Product Code: TCOVSH908PB TCOVSH908CP TCOVSH908NP Colours available: (PB) Polished Brass (CP) Chrome (NP) Nickel Marlborough floor standpipes



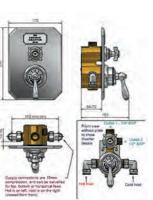
Ovington exposed thermostatic dual function inc. 200mm (8") rose, arm and handspray



### Showers

#### Ovington thermostatic concealed shower valve





Product Code: TCOVSH9200PB | TCOVSH9200CP TCOVSH9200NP Colours available:

Ovington 18mm ceiling mounted shower arm

1 3/4" BSP

1/2" BSP

(PB) Polished Brass | (CP) Chrome (NP) Nickel

Notes: Thermostatic shower and diverter, suitable for controlling one or two outlets.

Product Code: TCOVSH312PB

TCOVSH312CP TCOVSH312NP Colours available: (PB) Polished Brass CP) Chrome (NP) Nickel Notes: Also suitable for 1920 showers.

Ovington 200mm (8") shower head





Product Code: TCOVSH3108PB | TCOVSH3108CP TCOVSH3108NP Colours available: (PB) Polished Brass | (CP) Chrome (NP) Nickel

Notes: Supplied with rub clean nozzles. Also suitable for 1920 showers.

Ovington 18mm wall mounted shower arm




Product Code: TCOVSH311PB | TCOVSH311CP TCOVSH311NP Colours available: (PB) Polished Brass | (CP) Chrome (NP) Nickel

Ovington hand shower with slider and hose & outlet



Product Code: TCOVSH302PB TCOVSH302CP TCOVSH302NP Colours available: (PB) Polished Brass (CP) Chrome (NP) Nickel Notes: Also suitable for 1920 showers.



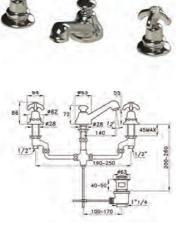
#### 1920 Cross-Head Brassware

#### 1920 cross-head monobloc basin mixer



Product Code: TC1920401PB TC1920401CP TC1920401NP Colours available: (PB) Polished Brass (CP) Chrome (NP) Nickel

Notes: Including pop up waste. Only suitable for installation with Crapper bottle traps NOT 'S' or 'P' traps.



1920 cross-head 3 tap-hole deck mixer

#### Product Code: TC1920403DPB TC1920403DCP TC1920403DNP Colours available: (PB) Polished Brass (CP) Chrome (NP) Nickel

Notes: Including pop up waste. Only suitable for installation with Crapper bottle traps NOT 'S' or

'P' traps.

#### 1920 cross-head 3 tap-hole wall mixer (standard & short spout)



3/8"

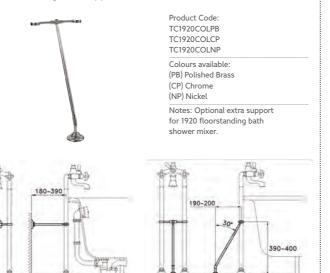
Product Code: TC1920403WPB - Standard spout TC1920403WCP - Standard spout TC1920403WNP - Standard spout TC1920403WSPB - Short spout TC1920403WSCP - Short spout TC1920403WSNP - Short spout Colours available: (PB) Polished Brass (CP) Chrome (NP) Nickel

#### 1920 cross-head monobloc bidet mixer



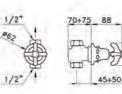
Product Code: TC1920501PB TC1920501CP TC1920501NP Colours available (PB) Polished Brass (CP) Chrome (NP) Nickel Notes: Including pop up waste.

1920 floorstanding BSM support collar



1920 ½" concealed stop valve - H / C / N





Product Code - Hot: TCSH9154HPB | TCSH9154HCP TCSH9154HNP Product Code - Cold:

TCSH9154CPB | TCSH9154CCP TCSH9154CNP Product Code - Neutral: TCSH9154NPB | TCSH9154NCP

TCSH9154NNP

Colours available: (PB) Polished Brass | (CP) Chrome (NP) Nickel

Notes: H - Hot | C - Cold | N - Neutral For use with shower systems or bath

short spout

0

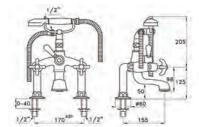
\$80 1/2" 165

#### 1920 cross-head deck mounted bath shower mixer



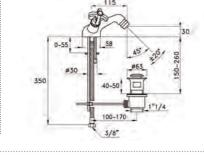
TC1920BSMDPB TC1920BSMDCP TC1920BSMDNP Colours available (PB) Polished Brass (CP) Chrome (NP) Nickel

Product Code:

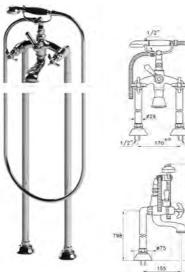


www.thomas-crapper.com

22



1920 cross-head bath shower mixer floor standpipes (ONLY) & 1920 bath shower mixer wall unions (ONLY)



Product Code: Floor Standpipes TC1920FPPB - Polished Brass TC1920FPCP - Chrome TC1920FPNP - Nickel Colours available:

(PB) Polished Brass (CP) Chrome (NP) Nickel Notes: These floor standpipes are suitable for the 1920 and 1920 lever bath shower mixer. Does not include the BSM.

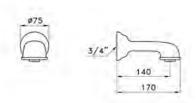
Product Code: Wall Unions TC1920WUPB - Polished Brass TC1920WUCP - Chrome TC1920WUNP - Nickel Colours available: (PB) Polished Brass (CP) Chrome (NP) Nickel Notes: These wall unions are suitable for the 1920 and 1920 lever bath shower mixer.

# spout fillers.

#### 1920 wall mounted bath spout



Product Code: TC1920SPOUTPB TC1920SPOUTCP TC1920SPOUTNP Colours available: (PB) Polished Brass (CP) Chrome (NP) Nickel Notes: Requires control valves, see below.



1920 ½" concealed 2 way diverter



Product Code: TCSH9150DPB | TCSH9150DCP TCSH9150DNP Colours available (PB) Polished Brass | (CP) Chrome (NP) Nickel



#### Fontley Brassware

#### Fontley monobloc basin mixer



Product Code: TCFO401PB - Polished Brass TCFO401CP - Chrome TCFO401NP - Nickel TCFO401BB - Brushed Brass Colours available: (PB) Polished Brass (CP) Chrome (NP) Nickel (BB) Brushed Brass

#### Fontley 3 tap-hole deck basin mixer



#### Fontley 2 tap-hole basin wall mixer



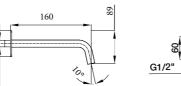
Product Code: TCFO402WSPB - Polished Brass TCFO402WSCP - Chrome TCFO402WSNP - Nickel TCFO402WSBB - Brushed Brass Colours available: (PB) Polished Brass (CP) Chrome (NP) Nickel (BB) Brushed Brass

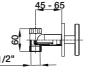
#### Fontley 3 tap-hole basin wall mixer



Product Code: TCFO403WSPB - Polished Brass TCFO403WSCP - Chrome TCFO403WSNP - Nickel TCFO403WSBB - Brushed Brass Colours available: (PB) Polished Brass (CP) Chrome (NP) Nickel (BB) Brushed Brass





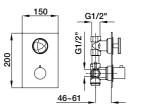


### Fontley thermostatic 2-way shower value

G



Product Code: TCFOSH47602PB - Polished Brass TCFOSH47602CP - Chrome TCFOSH47602NP - Nickel TCFOSH47602BB - Brushed Brass Colours available: (PB) Polished Brass (CP) Chrome (NP) Nickel (BB) Brushed Brass Notes: Includes valve & trim kit







#### 1920 Lever Brassware

#### 1920 lever monobloc basin mixer



#30




Notes: Including pop up waste. Only suitable for installation with Crapper bottle traps, NOT 'S' or 'P' traps.



1920 lever 3 tap-hole deck basin mixer

#### Product Code: TC19LE403DPB - Polished Brass TC19LE403DCP - Chrome TC19LE403DNP - Nickel Colours available: (PB) Polished Brass (CP) Chrome (NP) Nickel Notes: Including pop up waste. Only suitable for installation with Crapper bottle traps, NOT 'S' or



Spitfire basin monobloc mixer



Product Code: TCSP401PB - Polished Brass TCSP401CP - Chrome TCSP401NP - Nickel TCSP401BB - Brushed Brass Colours available (PB) Polished Brass (CP) Chrome (NP) Nickel (BB) Brushed Brass

Notes: Including pop up waste. Only suitable for installation with Crapper bottle traps, NOT 'S' or 'P' traps.

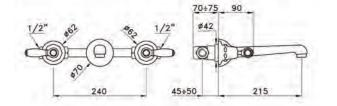
1920 lever 3 tap-hole wall basin mixer (standard spout)

15 #63

100±170 3/8"



TC19LE403WPB - Polished Brass TC19LE403WCP - Chrome TC19LE403WNP - Nickel Colours available: (PB) Polished Brass (CP) Chrome (NP) Nickel

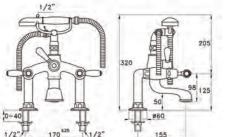


#### 1920 lever deck mounted bath shower mixer



TC19LEBSMPB – Polished Brass TC19LEBSM CP - Chrome TC19LEBSM NP – Nickel Colours available: (PB) Polished Brass (CP) Chrome (NP) Nickel

Product Code:



1920 lever 3 tap-hole wall basin mixer (short spout)

00+170



Product Code TC19LE403WSPB - Polished Brass TC19LE403WSCP - Chrome TC19LE403WSNP - Nickel Colours available: (PB) Polished Brass (CP) Chrome (NP) Nickel

Product Code:

TC19LE501PB – Polished Brass

TC19LE501CP - Chrome

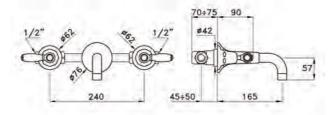
TC19LE501NP – Nickel

Colours available:

(CP) Chrome

(NP) Nickel

(PB) Polished Brass



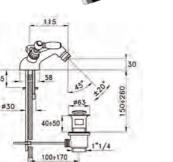
#### 1920 lever monobloc bidet mixer

0+55

350



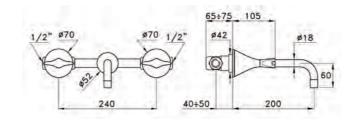
3/8"





Spitfire 3 tap-hole basin mixer

Product Code: TCSP403WPB - Polished Brass TCSP403WCP - Chrome TCSP403WNP - Nickel TCSP403WBB - Brushed Brass Colours available (PB) Polished Brass (CP) Chrome (NP) Nickel (BB) Brushed Brass



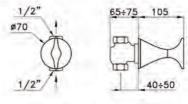
Spitfire 1/2" concealed stop valve (neutral)



TCSHSP9154NPB - Polished Brass TCSHSP9154NCP - Chrome TCSHSP9154NNP - Nickel TCSHSP9154NBB - Brushed Brass

Colours available: (PB) Polished Brass (CP) Chrome (NP) Nickel (BB) Brushed Brass

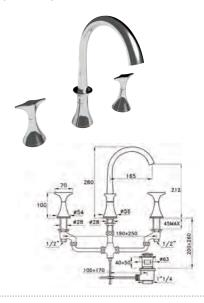
Product Code:





#### Spitfire Brassware

#### Spitfire 3 tap-hole deck basin mixer



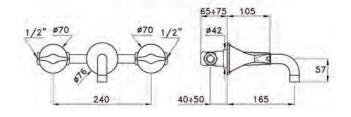
Product Code: TCSP403DPB - Polished Brass TCSP403DCP - Chrome TCSP403DNP - Nickel TCSP403DBB - Brushed Brass Colours available: (PB) Polished Brass (CP) Chrome (NP) Nickel (BB) Brushed Brass

Notes: Including pop up waste. Only suitable for installation with Crapper bottle traps, NOT 'S' or 'P' traps.

Spitfire 3 tap-hole basin mixer (short spout)



Product Code: TCSP403WSPB - Polished Brass TCSP403WSCP - Chrome TCSP403WSNP - Nickel TCSP403WSBB - Brushed Brass Colours available: (PB) Polished Brass (CP) Chrome (NP) Nickel (BB) Brushed Brass



Spitfire freestanding bath spout



Product Code: TCBWFS701PB - Polished Brass TCBWFS701CP - Chrome TCBWFS701NP - Nickel TCBWFS701BB - Brushed Brass

Freestanding bath spout with

flow control valve Colours available: (PB) Polished Brass (CP) Chrome (NP) Nickel (BB) Brushed Brass

Notes: requires built-in part TCBWFSBIP

Product Code: TCBWFSBIP Built-in part for freestanding bath spout item TCBWFS701 Colours available: N/A

#### Showers

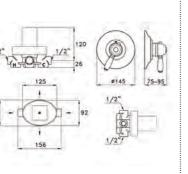
#### 1920 concealed thermostatic valve



Shower trim kit

Product Code: TCSH19203293PB TCSH19203293CP | TCSH19203293NP Colours available: (PB) Polished Brass | (CP) Chrome (NP) Nickel Product Code: TCSH9450 - Built-in Thermostat valve ONLY

for use with trim kits TCSH19203293



Notes: This thermostatic shower has two outlets, which can be used for the control of one or two water supplies, ONLY when combined with ADDITIONAL stop valves (e.g. TCSH19209154).

1920 concealed thermostatic 2-way shower valve



Product Code: TCSH19203296PB | TCSH19203296CP TCSH19203296NP Shower trim kit colours available:

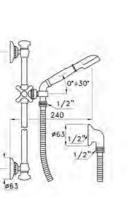
(PB) Polished Brass | (CP) Chrome (NP) Nickel Notes: Must be used with built in valve (TCSH16288)

Built-In thermostatic 2-way shower & stop valve Product Code: TCSH16288

Notes: Must be used with concealed shower trim set (TCSHSP3296 or TCSH19203296)

1920 slider rail with hose, handset & outlet elbow





Product Code: TCSH302PB | TCSH302CP TCSH302NP

Colours available: (PB) Polished Brass | (CP) Chrome (NP) Nickel

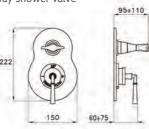
600

Spitfire concealed thermostatic 2-way shower valve



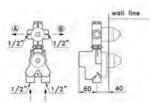
Product Code: TCSHSP3296PB Polished Brass TCSHSP3296CP Chrome TCSHSP3296NP Nickel TCSHSP3296BB Brushed Brass

Colours available: (PB) Polished Brass | (CP) Chrome (NP) Nickel | (BB) Brushed Brass Notes: Must be used with built in valve (TCSH16288)



Built-In thermostatic 2-way shower & stop valve

Product Code TCSHSP16288



Notes: Must be used with concealed shower trim set (TCSHSP3296 or TCSH19203296).



1920 hand shower, wall mounted cradle, hose & wall outlet

Product Code: TCSH304PB | TCSH304CP TCSH304NP

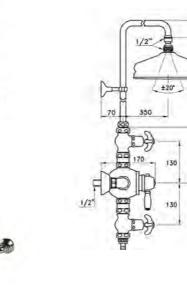
Colours available: (PB) Polished Brass | (CP) Chrome (NP) Nickel

990

175

1155

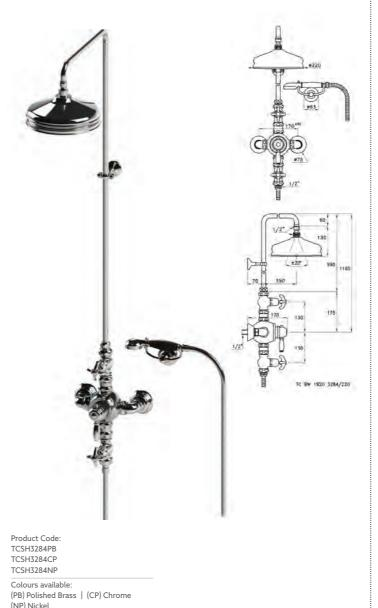
1920 exposed thermostatic shower with 220mm shower rose



Product Code: TCSH19203283PB | TCSH19203283CP TCSH19203283NP

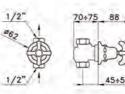
Colours available: (PB) Polished Brass | (CP) Chrome (NP) Nickel

1920 exposed thermostatic shower complete with 220mm shower rose & handset



1920 1/2" concealed stop valve - H / C / N





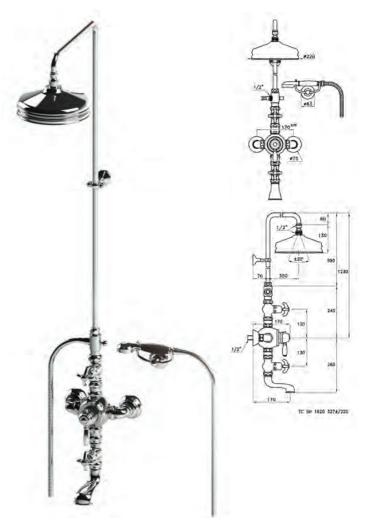
Product Code - Hot: TCSH9154HPB | TCSH9154HCP TCSH9154HNP Product Code - Cold: TCSH9154CPB | TCSH9154CCP TCSH9154CNP Product Code - Neutral: TCSH9154NPB | TCSH9154NCP

TCSH9154NNP Colours available: (PB) Polished Brass | (CP) Chrome (NP) Nickel

Notes: H - Hot | C - Cold | N - Neutral For use with shower systems or bath spout fillers.

45÷50

1920 exposed thermostatic BSM / handshower & 220mm shower rose



Product Code: TCSH3274PB TCSH3274CP TCSH3274NP Colours available: (PB) Polished Brass | (CP) Chrome (NP) Nickel

#### 1920 1/2" concealed 2 way diverter



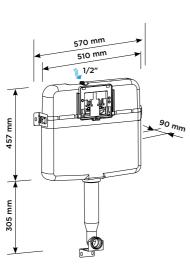
Product Code: TCSH9150DPB | TCSH9150DCP TCSH9150DNP Colours available:

(PB) Polished Brass | (CP) Chrome (NP) Nickel

#### Wall Frames, Concealed Cisterns and Flush-Plates

Concealed cistern - for back-to-wall WC pans



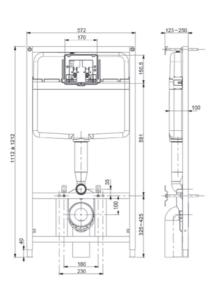


Product Code: TC200CONC Notes: Flush-plate sold separately. 6 litres insulated cistern, conforms to EN 14055 class 2 flushing standard. Dual flush valve factory set to 6/4 litres, adjustable to 4.5/3 litres on site, if required.



Cistern & wall frame







Product Code:

required.

to 400kg.

TC200WFRAME

Notes: Flush-plate sold separately.

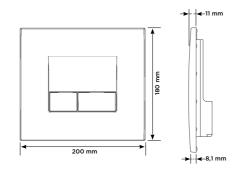
6 litres insulated cistern, conforms to

EN 14055 class 2 flushing standard. Dual flush valve factory set to 6/4 litres, adjustable to 4.5/3 litres on site, if

Wall mounting frame load tested

Cistern flush-plates - for TC200CONC concealed cistern & TC200WFRAME






Product Code: TC200FPLATEPB - Polished Brass TC200FPLATECP - Chrome TC200FPLATENP - Nickel TC200FPLATEBB - Brushed Brass Colours available: (PB) Polished Brass (CP) Chrome (NP) Nickel (BB) Brushed Brass

Notes: Supplied with Thomas Crapper branding, suitable for TC200CONC concealed cisterns and TC200WFRAME. Vandal resistant; Dual flush; Mechanical

actuation; Easily adapted fixing and actuation screws for different cladding depths (between 16 – 100mm).





### Urinal



#### Urinals

Product Code:

TCURMI901BACKWH Miami Urinal (Back fill) White TCURMI901TOPWH Miami Urinal (Top fill) White

Notes: The Miami back fill urinal is suitable for concealed installations, where the urinal bowl supply pipework is 'in the wall' (we do not supply this pipework).

The Miami top fill urinal is suitable for exposed installations, where the urinal bowl supply pipework is exposed on the surface of the wall (we do not supply this pipework).

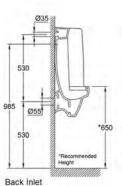
#### Urinal Cisterns

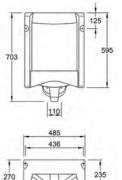
Product Codes - Conversion for CONCEALED installation: TC814URCONPB - Polished Brass TC814URCONCP - Chrome TC814URCONNP - Nickel Product Codes - Conversion for

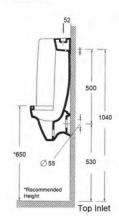
EXPOSED installation: TC814UREXPPB - Polished Brass TC814UREXPCP - Chrome TC814UREXPNP - Nickel

Colours available: (PB) Polished Brass (CP) Chrome (NP) Nickel

Note: All Thomas Crapper cast metal cisterns can be converted into urinal cisterns, there is an additional cost for this conversion.







The Miami urinals are supplied with a ceramic waste cover, inside the bowl. This waste cover has a Thomas Crapper 'Bee' logo fired into the glaze. Historically Victorian urinals had a bee motif applied as a Victorian gentleman's joke and a nod to their classical education, because the Latin for bee is apis!





#### Bath waste & overflow set

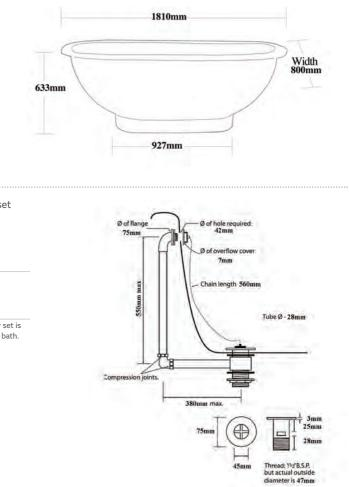
#### Product Code: TCWP369PB TCWP369CP TCWP369NP Colours available: (PB) Polished Brass (CP) Chrome (NP) Nickel

(CP) Chrome (NP) Nickel Notes: This waste and overflow set is recommended for the Leighton bath.

#### Leighton freestanding bath

Product Code: TCFSL700WH Colours available: White

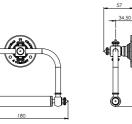
Notes: Excludes exposed external overflow, waste, chain and plug. Available in Polished Brass (PB), Chrome (CP) or Nickel (NP).



#### Marlborough Accessories

#### Marlborough toilet paper holder





Product Code: TCACMB237PB | TCACMB237CP TCACMB237NP Colours available: (PB) Polished Brass | (CP) Chrome (NP) Nickel

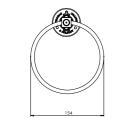
#### Marlborough twin tumbler holder



Product Code: TCACMB235PB | TCACMB235CP TCACMB235NP Colours available: (PB) Polished Brass | (CP) Chrome (NP) Nickel

Marlborough towel ring



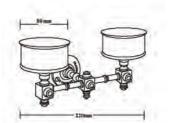


Product Code: TCACMB229PB | TCACMB229CP TCACMB229NP Colours available: (PB) Polished Brass | (CP) Chrome (NP) Nickel

#### Marlborough robe hook



Product Code: TCACMB226PB | TCACMB226CP TCACMB226NP Colours available: (PB) Polished Brass | (CP) Chrome (NP) Nickel



\$O)

Product Code: TCACMB234PB | TCACMB234CP TCACMB234NP Colours available: (PB) Polished Brass | (CP) Chrome (NP) Nickel

Marlborough single tumbler holder

---- SUram --

1

dig\_=∎\_(

\_**ō**:

ä.

\_\_\_\_\_75mm \_\_\_\_\_

#### Marlborough china tumbler



Product Code: TCACMB233WH Colours available: White

#### Marlborough spare toilet paper holder



Product Code: TCACMB238PB | TCACMB238CP TCACMB238NP

Colours available: (PB) Polished Brass | (CP) Chrome (NP) Nickel

#### Marlborough towel bar 18" | 23" | 29"



29" Product Code: TCACMB243PB | TCACMB243CP | TCACMB243NP Colours available:

(PB) Polished Brass | (CP) Chrome (NP) Nickel

#### Marlborough rectangular tilting mirror



Product Code: TCACMB242PB | TCACMB242CP TCACMB242NP

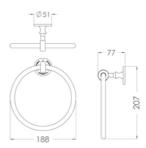
Colours available: (PB) Polished Brass | (CP) Chrome (NP) Nickel



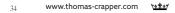


Classical towel ring

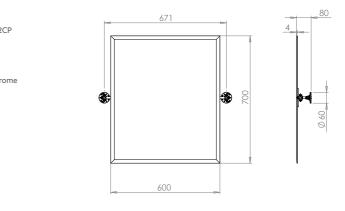




Product Code: TCAC4-310PB | TCAC4-310CP TCAC4-310NP Colours available: (PB) Polished Brass | (CP) Chrome (NP) Nickel



#### Marlborough Accessories

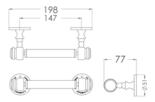


Classical Accessories

Classical paper holder



Product Code: TCAC1-100PB | TCAC1-100CP TCAC1-100NP Colours available: (PB) Polished Brass | (CP) Chrome (NP) Nickel



#### **Classical Accessories**

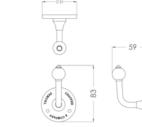
#### Classical spare toilet roll holder



Product Code: TCAC1-103PB | TCAC1-103CP TCAC1-103NP Colours available: (PB) Polished Brass | (CP) Chrome (NP) Nickel

#### Classical single towel hook



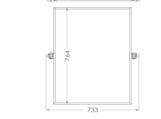


Product Code: TCAC4-340PB | TCAC4-340CP TCAC4-340NP Colours available: (PB) Polished Brass | (CP) Chrome

(NP) Nickel

#### Classical rectangle tilt mirror





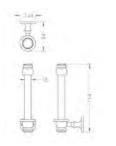
10 Ö-d

Product Code: TCAC2-112PB | TCAC2-112CP TCAC2-112NP Colours available: (PB) Polished Brass | (CP) Chrome (NP) Nickel

#### Classical round tilt mirror



Product Code: TCAC2-111PB | TCAC2-111CP TCAC2-111NP Colours available: (PB) Polished Brass | (CP) Chrome (NP) Nickel



Classical double robe hook



Product Code: TCAC4-330PB | TCAC4-330CP TCAC4-330NP Colours available (PB) Polished Brass | (CP) Chrome (NP) Nickel

Classical double towel hook



Product Code TCAC4-345PB | TCAC4-345CP TCAC4-345NP Colours available: (PB) Polished Brass | (CP) Chrome (NP) Nickel

#### Classical square tilt mirror

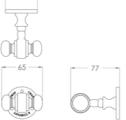


Product Code: TCAC2-110PB | TCAC2-110CP TCAC2-110NP Colours available: (PB) Polished Brass | (CP) Chrome (NP) Nickel

#### Classical oval tilt mirror



Product Code: TCAC2-116PB | TCAC2-116CP TCAC2-116NP Colours available: (PB) Polished Brass | (CP) Chrome (NP) Nickel



71

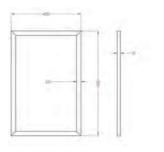
 Ø44 

- 632

තු

Classical fixed mirror





Product Code: TCAC2-400PB | TCAC2-400CP TCAC2-400NP Colours available: (PB) Polished Brass | (CP) Chrome (NP) Nickel

Classical extending shaving mirror



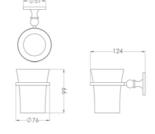
Product Code:



TCAC2-130PB | TCAC2-130CP TCAC2-130NP Colours available: (PB) Polished Brass | (CP) Chrome (NP) Nickel

Classical tumbler & holder

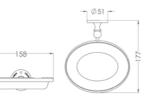




Product Code: TCAC1-102PB | TCAC1-102CP TCAC1-102NP Colours available: (PB) Polished Brass | (CP) Chrome (NP) Nickel

Classical soap dish holder





Product Code: TCAC1-101PB | TCAC1-101CP TCAC1-101NP Colours available: (PB) Polished Brass | (CP) Chrome (NP) Nickel

#### Classical single towel bar - brass rail



## Classical pivot shaving mirror

Product Code - 460mm (18"): TCAC4-350-18PB | TCAC4-350-18CP TCAC4-350-18NP

Product Code - 585mm (23"): TCAC4-350-23PB | TCAC4-350-23CP TCAC4-350-23NP

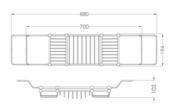
Product Code - 740mm (29"): TCAC4-350-29PB | TCAC4-350-29CP TCAC4-350-29NP

Colours available: (PB) Polished Brass | (CP) Chrome (NP) Nickel



Product Code: TCAC2-155PB | TCAC2-155CP TCAC2-155NP Colours available (PB) Polished Brass | (CP) Chrome (NP) Nickel

Classical deluxe bathrack



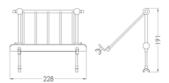
Product Code TCAC3-210PB | TCAC3-210CP TCAC3-210NP Colours available (PB) Polished Brass | (CP) Chrome

(NP) Nickel

Classical bathrack bookstand



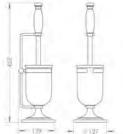
Product Code: TCAC3-250PB | TCAC3-250CP TCAC3-250NP Colours available: (PB) Polished Brass | (CP) Chrome (NP) Nickel



#### **Classical Accessories**

#### Classical freestanding toilet brush holder





¬ Ø51 ₁

Product Code: TCAC1-320PB | TCAC1-320CP TCAC1-320NP Colours available: (PB) Polished Brass | (CP) Chrome (NP) Nickel

#### Classical soap basket



Product Code: TCAC1-050PB | TCAC1-050CP TCAC1-050NP Colours available (PB) Polished Brass | (CP) Chrome (NP) Nickel

Classical corner basket



Product Code: TCAC1-066PB | TCAC1-066CP TCAC1-066NP Colours available

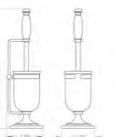
(PB) Polished Brass | (CP) Chrome (NP) Nickel

#### Classical deco wall light - 420mm & 620mm





(PB) Polished Brass | (CP) Chrome (NP) Nickel



Classical wall-mounted toilet brush



Product Code: TCAC1-310PB | TCAC1-310CP TCAC1-310NP Colours available: (PB) Polished Brass | (CP) Chrome (NP) Nickel

Classical soap and sponge basket



Product Code TCAC1-060PB | TCAC1-060CP TCAC1-060NP Colours available (PB) Polished Brass | (CP) Chrome

Classical shelf & hinged guardrail



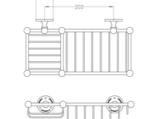
Product Code TCAC1-024PB | TCAC1-024CP TCAC1-024NP Colours available (PB) Polished Brass | (CP) Chrome (NP) Nickel

#### Classical soap dispenser holder



Product Code: TAC1-104PB TAC1-104CP TAC1-104NP

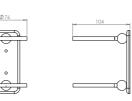
Colours available: (PB) Polished Brass | (CP) Chrome (NP) Nickel



(NP) Nickel



1 1

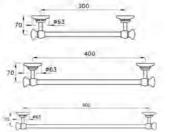


Notes: This dispenser holder is made for Thomas Crapper soaps and lotions.

Elegant 300mm/400mm/600mm towel bars

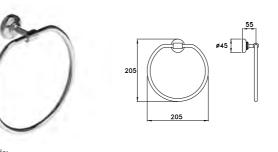
Product Code: 300mm TCACEL602/30PB | TCACEL602/30CP TCACEL602/30NP | TCACEL602/30BB Product Code: 400mm TCACEL602/40PB | TCACEL602/40CP TCACEL602/40NP | TCACEL602/40BB

Product Code: 600mm TCACEL602/60PB | TCACEL602/60CP TCACEL602/60NP | TCACEL602/60BB



Colours available: (PB) Polished Brass | (CP) Chrome (NP) Nickel | (BB) Brushed Brass

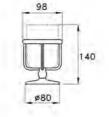
Elegant towel ring



Product Code: TCACEL603PB | TCACEL603CP TCACEL603NP | TCACEL603BB Colours available: (PB) Polished Brass | (CP) Chrome (NP) Nickel | (BB) Brushed Brass

Elegant freestanding tumbler holder





Product Code: TCACEL1014PB | TCACEL1014CP TCACEL1014NP | TCACEL1014BB Colours available: (PB) Polished Brass | (CP) Chrome (NP) Nickel | (BB) Brushed Brass

Elegant soap dispenser in ceramic







Product Code: TCACELDO19PB | TCACELDO19CP TCACELDO19NP | TCACELDO19BB

Notes: For use with TCACEL1012, TCACEL1014 and TCACEL1015

Colours available: (PB) Polished Brass | (CP) Chrome (NP) Nickel | (BB) Brushed Brass

Please note: Elegant accessories are supplied unbranded.









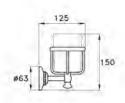




#### Elegant wall mounted tumbler holder



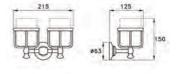
Product Code: TCACEL1012PB | TCACEL1012CP TCACEL1012NP | TCACEL1012BB Colours available: (PB) Polished Brass | (CP) Chrome (NP) Nickel | (BB) Brushed Brass



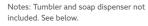
Notes: Tumbler and soap dispenser not included. See below.

Elegant wall mounted double tumbler holder





Product Code: TCACEL1015PB | TCACEL1015CP TCACEL1015NP | TCACEL1015BB Colours available (PB) Polished Brass | (CP) Chrome (NP) Nickel



Elegant glass tumbler - satin glass





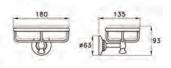
Product Code: TCACELB012SG Colours available (SG) Satin Glass

Notes: For use with TCACEL1012, TCACEL1014 and TCACEL1015.

Elegant wall mounted soap dish holder



Product Code: TCACEL1022PB | TCACEL1022CP TCACEL1022NP | TCACEL1022BB Colours available (PB) Polished Brass | (CP) Chrome (NP) Nickel | (BB) Brushed Brass

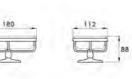


Notes: Soap dish not included. (See page 40).

#### Elegant Accessories

#### Elegant freestanding soap dish holder





130 Dep Ø63

Product Code: TCACEL1024PB | TCACEL1024CP TCACEL1024NP | TCACEL1024BB Colours available: (PB) Polished Brass | (CP) Chrome (NP) Nickel | (BB) Brushed Brass

#### Elegant toilet roll holder with cover



Product Code: TCACEL1032PB | TCACEL1032CP TCACEL1032NP | TCACEL1032BB Colours available:

(PB) Polished Brass | (CP) Chrome (NP) Nickel | (BB) Brushed Brass

#### Elegant wall mounted toilet brush





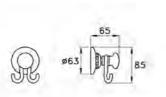
Product Code: TCACEL1052PB | TCACEL1052CP TCACEL1052NP | TCACEL1052BB Colours available: (PB) Polished Brass | (CP) Chrome (NP) Nickel | (BB) Brushed Brass

#### Elegant double robe hook



Product Code: TCACEL1082PB | TCACEL1082CP TCACEL1082NP | TCACEL1082BB Colours available: (PB) Polished Brass | (CP) Chrome (NP) Nickel | (BB) Brushed Brass

40



Please note: Elegant accessories are supplied unbranded.

Elegant soap dish - satin glass



Product Code: TCACELP022SG Colours available (SG) Satin Glass

Elegant spare paper holder

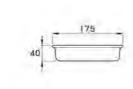


TCACEL1035PB | TCACEL1035CP TCACEL1035NP | TCACEL1035BB Colours available: (PB) Polished Brass | (CP) Chrome

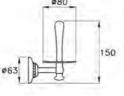
Elegant freestanding toilet brush



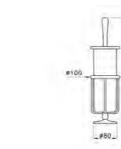
Product Code: TCACEL1054PB | TCACEL1054CP TCACEL1054NP | TCACEL1054BB Colours available: (PB) Polished Brass | (CP) Chrome (NP) Nickel | (BB) Brushed Brass



Notes: For use with TCACEL1022 and TCACEL1024.




Product Code: (NP) Nickel | (BB) Brushed Brass




Albus White





Skirting Tile Small Dado Tile



Cistern Pull Wallpaper



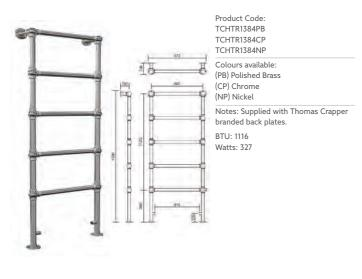
#### Callinus Green

Product Code: TCWLCIST001 Notes: Average roll size: 10m x 52cm. This wallpaper is NOT waterproof.

#### Heated Towel Rails


#### Ladder rail - wall mounted H675 x W675 x D125mm Ladder rail - wall & floor mounted H1538 x W525 x D138mm Product Code: Product Code TCHTR1379PB TCHTR1380PB TCHTR1379CP TCHTR1380CP TCHTR1379NP TCHTR1380NP Colours available: Colours available: 10 (PB) Polished Brass (PB) Polished Brass 면 (CP) Chrome (CP) Chrome (NP) Nickel (NP) Nickel Notes: Supplied with Thomas Crapper Notes: Supplied with Thomas Crapper branded back plates. branded back plates. BTU: 570 BTU: 997 Watts: 167 Watts: 292 故 4 4 E. T

Ladder rail - wall & floor mounted H1538 x W675 x D138mm



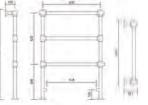


Ladder rail - wall & floor mounted H938 x W675 x D138mm



Product Code:

TCHTR1378CP



#### Towel horse H850 x W600 x D235mm



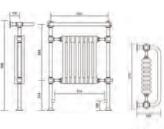
TCHTR1383PB TCHTR1383CP TCHTR1383NP Colours available: (PB) Polished Brass (CP) Chrome (NP) Nickel Notes: Supplied with Thomas Crapper branded back plates. BTU: 1498 Watts: 439

203

Product Code:



Product Code: TCHTR1382PB TCHTR1382CP TCHTR1382NP Colours available: (PB) Polished Brass (CP) Chrome (NP) Nickel Notes: Supplied with Thomas Crapper branded back plates. BTU: 1890 Watts: 554





#### Note: All heat outputs are measured at $\triangle$ T50°C

#### Cross-head radiator valves





Product Code: HTRXHVPB HTRXHVCP HTRXHVNP

Colours available: (PB) Polished Brass (CP) Chrome (NP) Nickel

Notes: Angled - ½ BSP x 15mm. These valves are not marked with Thomas Crapper branding.

#### Dual fuel heated towel rails:

All Thomas Crapper heated towel rails can be ordered as a dual fuel option. Please request this option at the time of ordering.

There is an additional price for dual fuel conversion.

(Special order approx 6 weeks)

#### Notes:

The dual fuel element is fitted to the right hand side of the heated towel rail on the outside of the vertical tube.

#### Electric heated towel rails:

All Thomas Crapper heated towel rails can be ordered as a electric only option. Please request this option at the time of ordering.

There is an additional price of the electric only option.

(Special order approx 6 weeks)

#### Notes:

The electric element is fitted to the right hand side of the heated towel rail on the outside of the vertical tube.

## Bath, Body & Home Fragrances



THOMAS CRAPPER € HAND WASH 3 CRAPPER HAND WASH N2 42

Scent: TC2204 Amber & Ginseng TC2312 Rose & Pomegranate TC2422 Cedarwood & Bergamot Size: 300ml



Candle



Scent: TC2206 Amber & Ginseng TC2314 Rose & Pomegranate TC2424 Cedarwood & Bergamot Size: 300ml



THOMAS CRAPPER SCUTTO Socia Promot Rose & Pamegranate HAND SOAP

Scent: TC2210 Amber & Ginseng TC2316 Rose & Pomegranate TC2426 Cedarwood & Bergamot Size: 225g



Thomas Crapper cufflinks

Scent: TC2214 Amber & Ginseng TC2318 Rose & Pomegranate TC2428 Cedarwood & Bergamot Size: 140g Notes: Approximate burn time - 25 hours.

#### Thomas Crapper decorative toilet roll



#### Product Code: TCDTR001 Colours available: White (WH) Notes: Each Thomas Crapper

decorative toilet roll box contains a plain white toilet roll.



Product Code: TCCUFF01 White TCCUFF02 Silver



Classical Dispenser Holder

Product Code: TCAC1-104PB TCAC1-104CP TCAC1-104NP

Colours available: (PB) Polished Brass (CP) Chrome (NP) Nickel

#### Warranties and General Product Notes General Installation Instructions (UK and Ireland)

All guarantees offered here are subject to the products being installed, maintained and cleaned in accordance with our guidelines. If products are not installed, maintained or cleaned in this manner any guarantees may be rendered invalid. We strongly recommend that you use an experienced plumber, ideally one who is a member of a recognised trade body for the installation of your new Thomas Crapper products.

#### Vitreous China (Pottery).

Vitreous china is an extremely durable, non-porous material; however, it is also a brittle material and should not be subjected to undue stress. Particular care should be taken when fitting basin waste fittings, taps and the screws for WC Pans. Thomas Crapper and Company pottery carries a 25-year guarantee against failures caused by manufacturing defects.

#### Taps and Showers.

Thomas Crapper taps carry a 10-year mechanical guarantee against manufacturing defects. This guarantee excludes plated or polished surfaces and replaceable parts that are subject to normal use and wear such as washers, ceramic discs etc.

Our showers have a 2-year mechanical guarantee against manufacturing faults in material and workmanship.

#### Furniture.

Thomas Crapper bathroom furniture is manufactured from a combination of solid and veneered wood panels and frames. Whilst every care is taken in the manufacture of this furniture. due to the nature of the products there may be slight variations in grain pattern and colour between individual pieces, this is considered part of the appeal of natural timber. Our furniture products are guaranteed against manufacturing defects for a period of 2-years.

#### Basin stands.

Basin stands are guaranteed against manufacturing defect for a period of 5-years, this guarantee excludes plated or polished finishes.

#### Seats.

Thomas Crapper toilet seats are carefully manufactured from solid timber, which is then lacquered for protection, however water should not be allowed to remain on the seat for any length of time. As timber is a natural product some variation in grain a colour may occur between individual pieces. Our toilet seats are guaranteed against manufacturing defect for a period of 2-years.

#### NB: Please ensure the WC pan is installed level. If the WC pan is not level, it may cause the seat to split, this is NOT a manufacturing fault.

#### Cistern fittings.

All Thomas Crapper WC pans and cisterns are designed to flush at 6 litres in accordance with the required standards. Cisterns are supplied with the appropriate flushing valves, levers and flush pipes to ensure optimum performance. We cannot accept any responsibility for product performance where products have been badly installed or substitutions have been made. Cistern fittings are guaranteed against manufacturing defect for a period of 2-years.

Thomas Crapper products are manufactured to the highest standards, with each piece subject to many quality control steps throughout the manufacturing process. Vitreous china manufacturing is a craft, not a machine finished process; this means that some variation may occur between individual pieces of sanitaryware, this is perfectly normal and within the accepted industry quality parameters. Please see below some important notes on particular details regarding the installation of our products.

#### Screws.

We supply BRASS or STAINLESS STEEL slottedhead screws, which cannot rust, with our products. Modern, cross-head screws should not be used, as most cross-head screws are made of ordinary steel; they will corrode over time (even if they are zinc plated) and damage can be caused to the product. This applies even to screws that are out of sight; for example, inside the cistern.

#### Inlet valve.

The cistern inlet valve must be adjusted so that the cistern fills to the water line, marked 'WL' or Water Line inside, this is to ensure that the cistern meets water regulations.

#### Brackets.

The brackets for our cisterns, basins and seats are 'handed', that is, one is made to be seen from the left, while the other is cast to be viewed from the right. Please ensure that they have been installed correctly.

#### Water-flow restrictor.

A water-flow restrictor is supplied in the flushing fitting pack of the high-level cisterns. This plastic disc (with a hole in the centre) should be fitted into the inlet hole of the WC pan before fitting the translucent 'finned' internal connector, which is supplied with the WC.

#### General Care Instructions

We suggest that all Thomas Crapper & Co Ltd. products are installed in compliance with current Water Regulations by a gualified plumber, preferably one who is registered with a recognised trade body. Vitreous china items (pottery).

These should be cleaned using a mild cream cleaner, it should be applied using sponge or damp cloth, then rinsed thoroughly using clean water. Do not use abrasive or highly caustic cleaners (e.g. Mr Muscle). We recommend that you do not place bleach or water colouring blocks inside the cisterns.

## Nickel and Chrome plated items.

Plated items should be cleaned using warm, soapy water, then dried with a soft cloth. Occasionally, a non-abrasive brass or chrome polish can be used if necessary to remove stubborn stains. Please do not use bleach, de-scaling solutions or abrasive cleaning products as these may damage the plated surface.

#### Polished Brass items.

These products are made of solid brass, which is hand-polished. No lacquer or plating has been applied. This finish will need regular polishing to maintain its lustrous shine. We suggest the use of a proprietary brass polish, such as Brasso.

#### Wooden items.

Products such as wooden seats should be cleaned with a mild antibacterial liquid on a damp cloth. The seat should be dried with a separate dry cloth. Please do not soak or use bleach. Splashes or condensation should be wiped from the surface as soon as possible. Once fully dry after cleaning, the seat can be polished with a non-silicone wax.

#### Painting Instructions.

#### 814 Cast Metal Cisterns (Primed ready for painting)

We suggest that you begin with an oil-based under-coat, followed by one or two applications of an oil-based top-coat. We recommend 'eggshell' or 'satin' finish, but gloss can also be used if preferred. Several coats applied with a brush looks more traditional if you require an authentic finish.

Please ensure that the underside of the cistern lid is also painted, together with the inside of the cistern body to a depth of appx. 100mm, from the top.

Please Note: If you use water-based paint, you may have to apply several coats. This is because the water in the paint can cause oxidisation of the cast iron brackets and brown stains may appear in the paint.

This should do no harm and once dry the water-based paint will cause no further rusting but you may have to apply several coats to cover the brown patches.

Picking-out the letters on the front of the body. It is not essential to paint the letters on the front of the cistern as they are cast to stand proud of the cistern body and are usually quite legible. If desired, however the letters can be highlighted by painting in a contrasting colour. We have found the best results from using cellulose paint pens, available to buy from most major stationers, online or from our offices (Telephone +44 (0) 1789 450522).

#### General

If possible, paint everything before installation, this allows all surfaces to be painted (whether seen or not).

For the unfinished wooden pattresses we suggest that you apply a primer, then undercoat and then one coat of the final colour. Once installed we recommend that you apply a second coat of the final colour in-situ. This allows any screw heads etc. to be matched to the paintwork, if necessary.

® = Registered Trade Mark Registered Design



#### Photographic Credits:

All tiles used in photography are from the Thomas Crapper tile range, with the exception of some tiles used in the Leighton bath set.

Cast Iron Radiator on the brass cistern cloakroom set: Kindly loaned by UK Architectural Antiques Ltd. Hill Farm, 84 Hayfield Hill, Cannock Wood, Staffs, WS15 4RU.

Wallpaper on the Venerable back-to-wall set, kindly supplied by: Surface Print, Broadley Mill, Hill Street, Clayton-le-Moors, Lancashire BB5 5EA. www.surfaceprint.com

Paints used on many of the photographic sets throughout this brochure are from the Crown Paints Period Collection

Marble effect wall cladding tile on the double washstand set, kindly supplied by NEOLITH.

Wall panel details and ceiling roses for many sets supplied by:

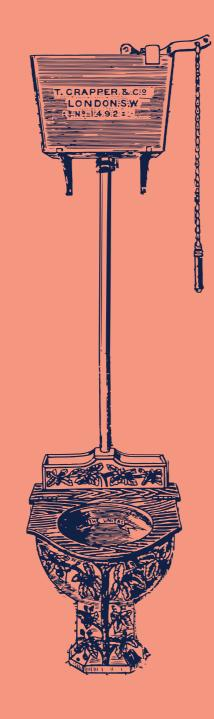
Orac UK Unit 8 City Business Centre, 6 Brighton Road, Horsham RH13 5BB @ OracDecor UK (Insta) www.oracdecor.com T: 01403 240102

Thomas Crapper & Co. Ltd. strive for excellence and perfection in all their work. This brochure has been printed to the highest standard available and we would ask customers to be aware that colour reproduction is as accurate as the printing process allows. We reserve the right to change prices and specifications. All our goods should be installed by a suitably gualified person. Please inspect all goods before installation because we cannot accept liability for any issue regarding quality, colour, texture, shade and finish once the product has been installed. E&OE. February 2022. Ref: 1012290

Brick effect panels on the brass cistern cloakroom set and the decorative plasterwork on the double washstand set kindly supplied by:

Designer Walls and More www.designer-walls.co.uk







T: +44(0)1789 450522 www.thomas-crapper.com